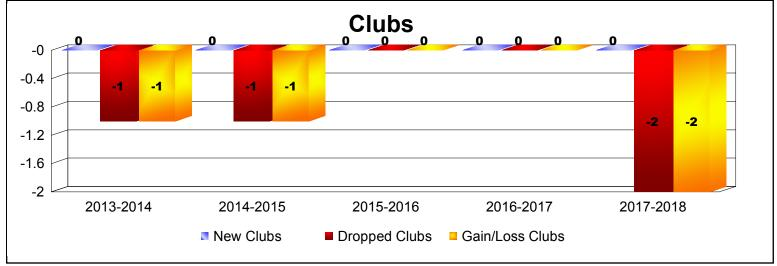
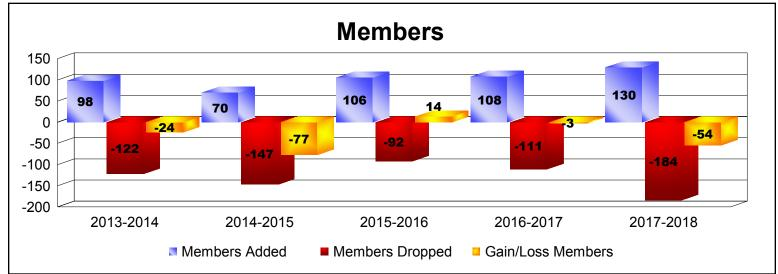
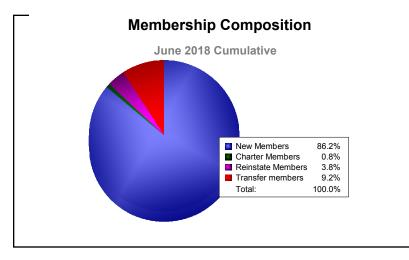
District 14 L

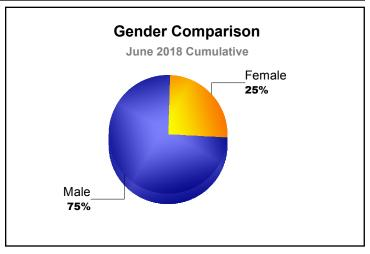
As of June 2018 Cumulative

Year	New Clubs	Dropped Clubs	Gain/ Loss Clubs	New Members	Charter Members	Reinstate Members	Transfer Members	Total Member Added	Total Members Dropped	Gain/ Loss Members
2013-2014	0	-1	-1	83	2	7	6	98	-122	-24
2014-2015	0	-1	-1	57	0	6	7	70	-147	-77
2015-2016	0	0	0	86	0	17	3	106	-92	14
2016-2017	0	0	0	101	0	5	2	108	-111	-3
2017-2018	0	-2	-2	112	1	5	12	130	-184	-54
Average	0	-1	-1	88	1	8	6	102	-131	-29









MBR0065 Page 1 of 1 8/27/2018 9:27:04AM